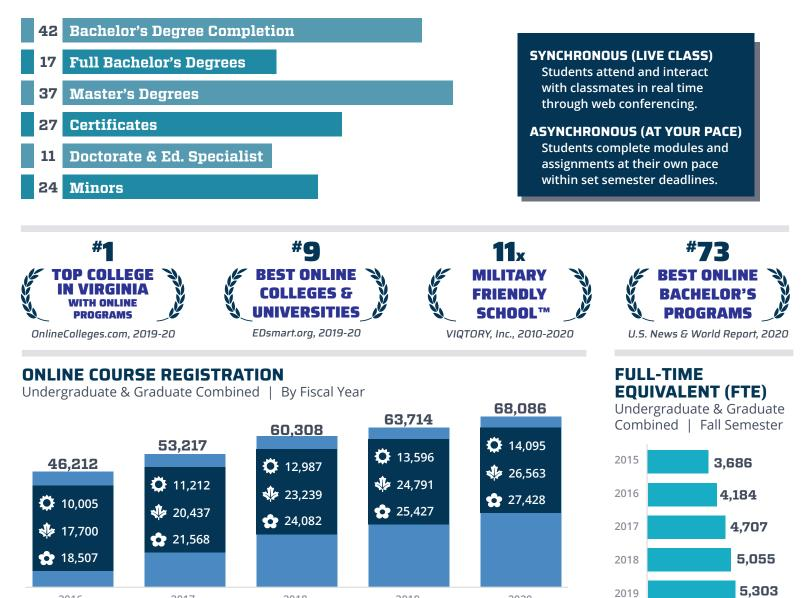


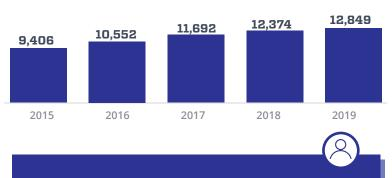
### 100+ PROGRAMS ONLINE

Created on campus, accessible anywhere — same content, faculty, academic rigor and diploma.



HEADCOUNT

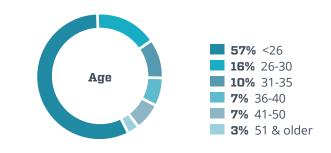
Number of Students Enrolled in an Online Class **Fall Semester** 



Over the last five years, the number of students enrolled in online courses has increased over  $37_{\%}$  **56%** of our online students also balance caregiving responsibilities – compared to 16% of those taking all face-to-face classes.

## DEMOGRAPHICS

The ODUOnline Student | 2019




### ATTITUDES & PERCEPTIONS

Data from 2019-20 Senior Student Satisfaction Survey

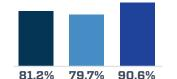


96.2% 95.7% 97.9% were satisfied or very satisfied with their overall ODU experience Completed most coursework via:

- Face-to-face only
- Both face-to-face & ODUOnline
- ODUOnline only







were satisfied or very satisfied with the quality of advising they received in their major



88.5% 86.9% 91.9% were satisfied or very satisfied with their sense of connection with faculty members



80.8% 79.8% 89.5% a lot or to a very great extent, actively participated in their classes



#### **Enrollment Status**

60%	26%	14%
Full Time	Half Time	<half td="" time<=""></half>
	or more	



# PARTNERSHIPS FOR STUDENT SUCCESS

ODU has partners in Virginia, as well as nationally and internationally.



Our partners provide additional resources and support to help our students stay on track, such as:

- admission pathways
- technical support
- computer labs
- library access
- disability services
- and more...